

NSHAMA



CONTENTS

Town Square	04
Community Location	06
Community Facilities	10
Lifestyle	11
ALTON	12
Exterior & Interior	14
Amenities	18
Floor Plans	20

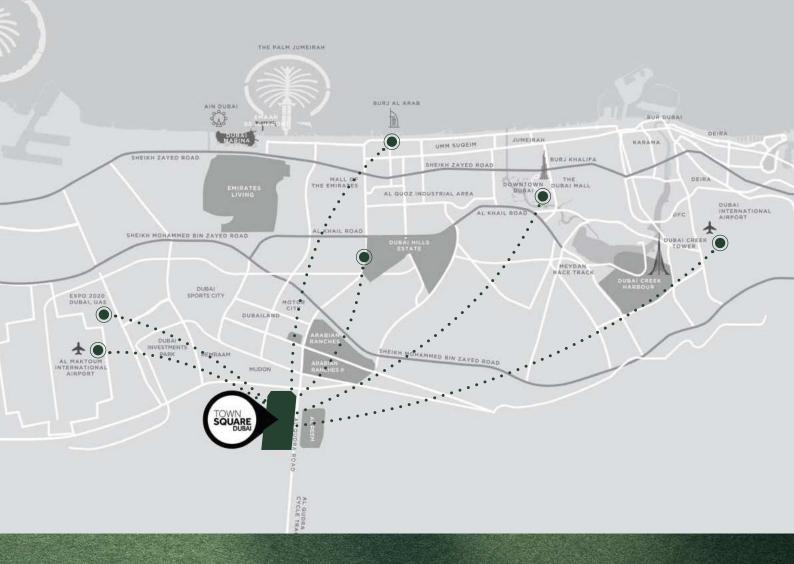


A VIBRANT COMMUNITY, UNMATCHED VALUE

Town Square offers a lifestyle where contemporary architecture meets green open spaces, diverse retail options, and premium amenities.

Designed for both families and young professionals, it's a place to grow, connect, and enjoy beautifully designed surroundings and a lively social atmosphere.

LOCATION PROXIMITIES





29_{min} Dubai Mall



24 min Burj Al Arab



28 min Dubai Intl Airport



20_{min} Dubai Hills Mall



25 min DWC Airport



20_{min} District 2020

KEY FACTS

17





50,000 SQM Town Square park



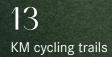


250+ Retail outlets



8,000 SQM sports arenas







1O KM running track

COMMUNITY FACILITIES





Town Square Park



Cycling Track



Restaurants & Cafes



Swimming Pool

Jogging Track

Splash Pad



Football Pitch

Ø

GYM

Kids Play Area

Squash & Tennis Court

<u>ତ-</u>

Kids Train



Pharmacies



Supermarkets



Basketball Courts Carousel



Retail Outlets

Padel Court

Se Jo

Grooming &

Beauty Services

Food Trucks



9

Barbeque Area

Nurseries



Laundry Shop



Skate Park

Veterinary Clinic



Tailor Shop



Pet Shop

Dog Park



Mosque

Clinics



ELEVATING MODERN LIFESTYLES

Discover thoughtfully curated amenities that cater to every interest—from dynamic fitness spaces to peaceful areas for relaxation.

At Town Square, you'll find a community that celebrates both individuality and a sense of connection.

ALTON

Modern 1, 2, and 3-bedroom apartments designed for today's lifestyle.

Perched at the top of Town Square Park, with sweeping views of the central boulevard and parkland, combining serene green surroundings with the energy and accessibility of urban living.


MODERN SOPHISTICATION





Poised at the top of Town Square Park, ALTON enjoys the most privileged vantage point, offering unmatched views across the community's central green heart.

With a striking contemporary design defined by clean lines, expansive floor-to-ceiling windows, and a warm, earth-toned façade, ALTON perfectly balances refined aesthetics with a new standard for urban elegance.





ELEGANCE IN EVERY DETAIL

Experience the seamless blend of modern design and everyday comfort. Natural light and dining areas create a welcoming atmosphere, enhanced by thoughtful layouts.

Bedrooms feature refined porcelain flooring and generous built-in wardrobes, while master suites offer the indulgence of luxurious en-suite bathrooms, designed to elevate both style and serenity.

LIVE EXCEPTIONALLY, EVERY DAY

1



RECREATIONAL AMENITIES



Easy access to the main park





Gym







Roof Top Terrace



BBQ Area



Pet Washroom





FLOOR PLANS



1 bedroom - Unit type A

Area	Min	N
Suite	56.19 Sq.m / 604.82 Sq.ft	5
Balcony	6.53 Sq.m / 70.29 Sq.ft	6
Total built-up	62.72 Sq.m / 675.11 Sq.ft	6

Disclaimer

Max

57.46 Sq.m / 618.49 Sq.ft 6.57 Sq.m / 70.72 Sq.ft 64.03 Sq.m / 689.21 Sq.ft





2 bedroom - Unit type A

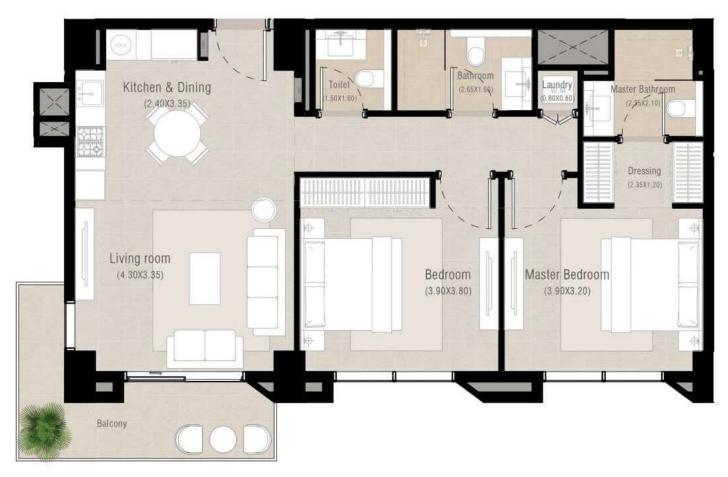
Area	Min
Suite	84.28 Sq.m / 907.18 Sq.ft
Balcony	6.36 Sq.m / 68.46 Sq.ft
Total built-up	90.81 Sq.m / 977.47 Sq.ft

Disclaimer

Мах

84.44 Sq.m / 908.90 Sq.ft 6.53 Sq.m / 70.29 Sq.ft 90.80 Sq.m / 977.36 Sq.ft





2 bedroom - Unit type B

Suite	85.95 Sq.m / 925.16 Sq.ft
Balcony	10.11 Sq.m / 108.82 Sq.ft
Total built-up	96.06 Sq.m / 1033.98 Sq.ft

Disclaimer





2 bedroom - Unit type C

Area	Min
Suite	84.93 Sq.m / 914.18 Sq.ft
Balcony	7.59 Sq.m / 81.70 Sq.ft
Total built-up	92.52 Sq.m / 995.88 Sq.ft

Disclaimer

Max

86.56 Sq.m / 931.72 Sq.ft 8.51 Sq.m / 91.60 Sq.ft 95.07 Sq.m / 1023.32 Sq.ft





2 bedroom - Unit type D

Suite	85.78 Sq.m / 923.33 Sq.ft
Balcony	8.49 Sq.m / 91.39 Sq.ft
Total built-up	94.27 Sq.m / 1014.71 Sq.ft



Disclaimer



2 bedroom - Unit type E

Suite Balcony Total built-up

91.31 Sq.m / 982.85 Sq.ft 8.39 Sq.m / 90.31 Sq.ft 99.70 Sq.m / 1073.16 Sq.ft

Disclaimer

ALTON



3 bedroom - Unit type A

 Suite
 129.07 Sq.m / 1389.30 Sq.ft

 Balcony
 12.84 Sq.m / 138.21 Sq.ft

 Total built-up
 141.91 Sq.m / 1527.51 Sq.ft

